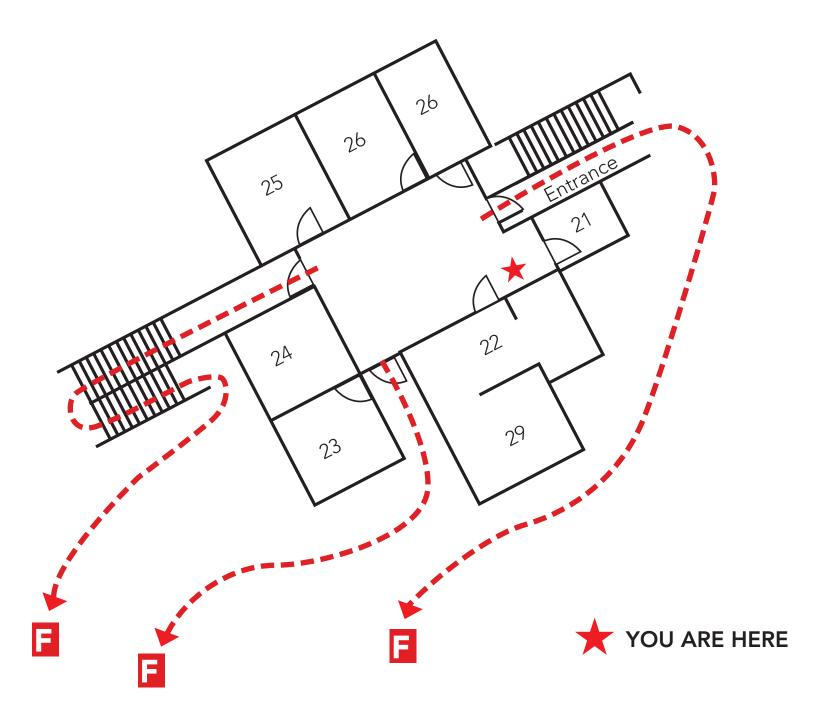


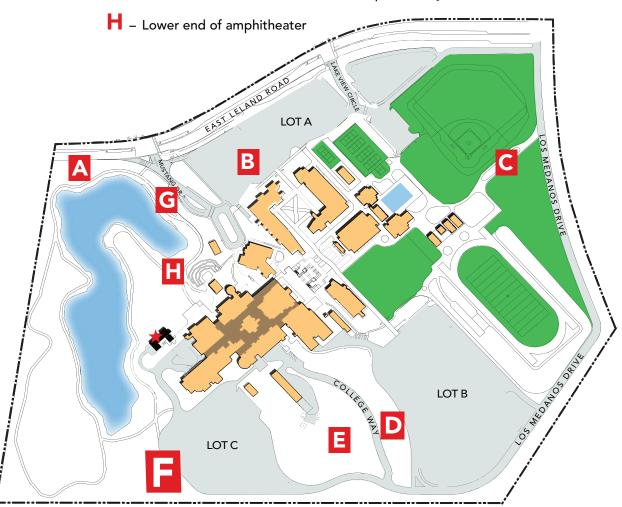
PS BUILDING - Floor 2

2700 East Leland Rd., Pittsburg CA

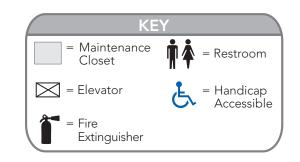


Evacuation Assembly Sites

- A Marquee on East Leland Road
- B Walkway at Lot A on East Leland Road
- C Walkway between baseball and softball fields at Los Medanos Drive
- D Sloped area west of Lot B
- E Sloped area west of College Way
- Area west of Lot C
- **G** Northeast corner of lake (Child Development only)







Emergency Phone: 9-1-1 (9-9-1-1 from most campus phones) 925-646-2441 (from cell phone)