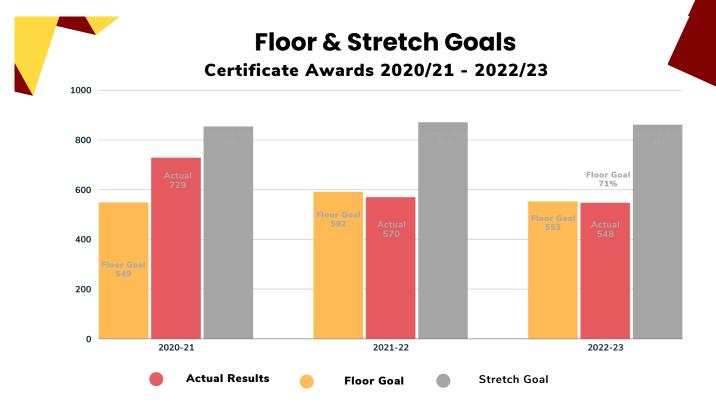


Date Generated: 03.05.24

Data Source(s): 4CD ASR Strategic Scheduling /Section Success Dashboard; ACCJC Annual Reports 2020 through 2023

Definition/Notes: The above graph represents the successful course completion rates for all LMC students in all modalities at both campuses from the 2020/21 academic year through the 2022/23 academic year.



Date Generated: 03.05.24

Data Source(s): 4CD ASR Strategic Scheduling /Section Success Dashboard; ACCJC Annual Reports 2020 through 2023

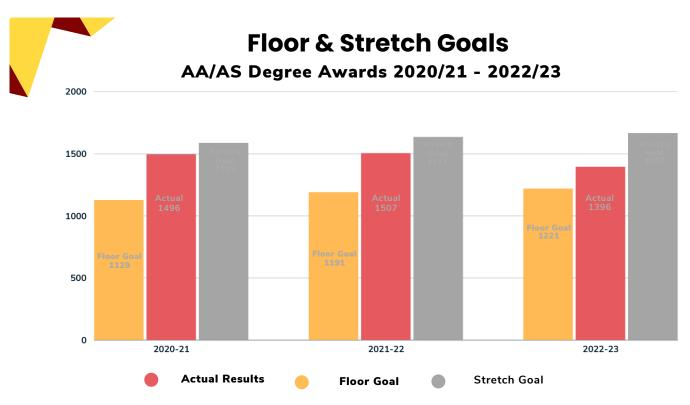


Floor & Stretch Goals Percentage of Headcount

Date Generated: 03.05.24

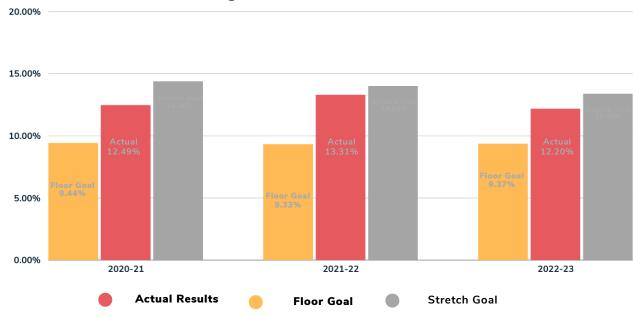
Data Source(s): 4CD ASR Strategic Scheduling /Section Success Dashboard; ACCJC Annual Reports 2020 through 2023

Definition/Notes: The above graph represents the successful course completion rates for all LMC students in all modalities at both campuses from the 2020/21 academic year through the 2022/23 academic year.



Date Generated: 03.05.24

Data Source(s): 4CD ASR Strategic Scheduling /Section Success Dashboard; ACCJC Annual Reports 2020 through 2023



Floor & Stretch Goals Percentage of Headcount

AA/AS Degree Awards 2020/21 - 2022/23

Date Generated: 03.05.24

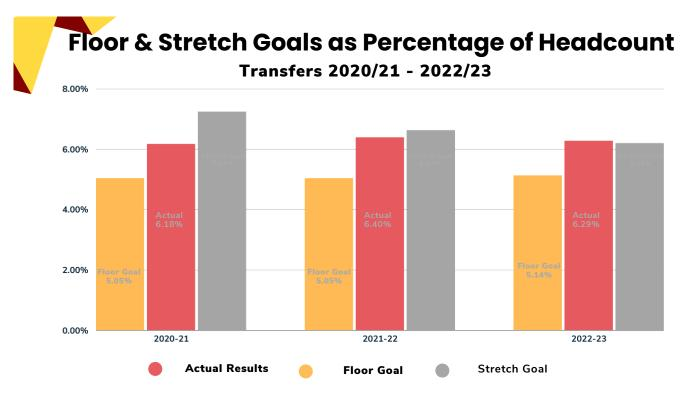
Data Source(s): 4CD ASR Strategic Scheduling /Section Success Dashboard; ACCJC Annual Reports 2020 through 2023

Definition/Notes: The above graph represents the successful course completion rates for all LMC students in all modalities at both campuses from the 2020/21 academic year through the 2022/23 academic year.



Date Generated: 03.05.24

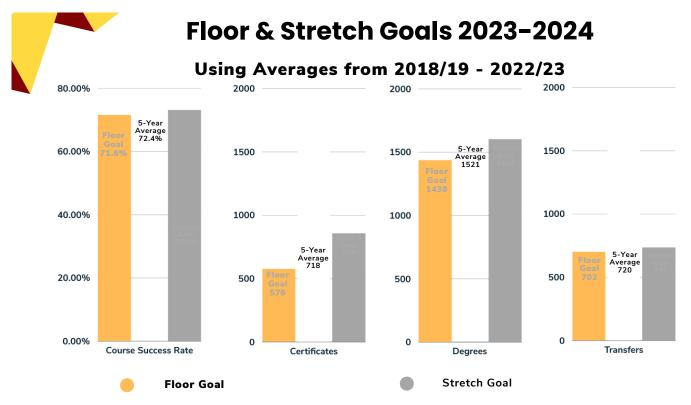
Data Source(s): 4CD ASR Strategic Scheduling /Section Success Dashboard; ACCJC Annual Reports 2020 through 2023



Date Generated: 03.05.24

Data Source(s): 4CD ASR Strategic Scheduling /Section Success Dashboard; ACCJC Annual Reports 2020 through 2023

Definition/Notes: The above graph represents the successful course completion rates for all LMC students in all modalities at both campuses from the 2020/21 academic year through the 2022/23 academic year.



Date Generated: 03.05.24

Data Source(s): 4CD ASR Strategic Scheduling /Section Success Dashboard; ACCJC Annual Reports 2020 through 2023

Terms & Support

Designed with